Product Guide

dataTaker

Data Loggers and Data Acquisition Products



Temperature



Flow





Pressure



Load



Superior Communications

Low Power





Voltage





What is Data Acquisition Anyway?

Data acquisition is simply the gathering of information about a system or process. It is a core tool to the understanding, control and management of such systems or processes. Parameter information such as temperature, pressure or flow is gathered by sensors that convert the information into electrical signals. Sometimes only one sensor is needed, such as when recording local rainfall. Sometimes hundreds or even thousands of sensors are needed, such as when monitoring a complex industrial process. The signals from the sensors are transferred by wire, optical fibre or wireless link to an instrument which conditions, amplifies, measures, scales, processes, displays and stores the sensor signals. This is the data acquisition instrument. In the past data acquisition equipment was largely mechanical. using smoked drums or chart recorders. Later, electrically powered chart recorders and magnetic tape recorders were used. Today, powerful microprocessors and computers perform data acquisition faster, more accurately, more flexibly, with more sensors, more complex data processing, and elaborate presentation of the final information.

Real Time Data Acquisition and Data Logging

Data acquisition can be divided into two broad classifications – real time data acquisition and data logging. Real time data acquisition is when data acquired from sensors is used either immediately or within a short period of time, such as when controlling a process. Data logging on the other hand is when data acquired from sensors is stored for later use. In reality, there is a continuum of devices between real time data acquisition and data logging that share the attributes of both of these classifications.

Stand-alone or PC based?

Dedicated data loggers have many inherent advantages over PC based alternatives for the bulk of data acquisition tasks. These include low power operation, standby power sources and security of data in the event of power or communications failure. Being specifically designed for the task, errors due to influences such as poor noise immunity and unstable operating systems are minimised. A dedicated data logger supporting anything from thermocouples to strain gauge sensors, will process and return data to a PC in real time.

Evolution in Data Acquisition

Data acquisition technology continues to evolve, with high speed data interfaces and networking forcing major change to previous practices. Sensitive low level signals can now be left in the field, with just the desired data being returned to a remote computer for analysis. This is the function of a dataTaker data logger or DAQ box, providing the functionality and speed of a DAQ board, adding the stand-alone capability to process, consolidate and log data for later downloading. A series of data loggers interconnected by a network allows data gathering closer to sensors, for improved signal quality and reduced installation cost.



Product Index

Samples der second A Seital Sensor Champer of

Burg 2000 Data Lourie Stoled Data Lourie Data Lourie Data Lourie

DT80	5-15	12	±30	Υ	70	200µs	_	5mil	90k/MB	_	N	Υ	U,E,R	Page 3
DT800	12-42	16	±10	Υ	200	200µs	100kHz	130k	_	90k/MB	Ν	opt.	U,E,R	Page 5
DT50	5-10	8	±2.5	N	70	1	_	166k	_	1,390k	N	opt.	U,R	Page 7
DT51	1-3	7	±2.5	N	70	1	_	166k	_	1,390k	N	opt.	U,R	Page 7
DT53	0	7	±2.5	N	100	1	_	166k	_	1,390k	N	opt.	U,R	Page 7
DT500	10-30	7	±2.5	N	70	1	_	166k	_	1,390k	Υ	opt.	U,R	Page 8
DT505	10-30	7	±100	N	70	1	_	166k	_	1,390k	Υ	opt.	U,R	Page 8
DT600	10-30	7	±2.5	N	70	1	_	166k	_	1,390k	Υ	Υ	U,R	Page 8
DT605	10-30	7	±100	N	70	1	_	166k	_	1,390k	Υ	Υ	U,R	Page 8
DT515	10-30	7	±100	N	70	1	_	166k	_	1,390k	Υ	opt.	U,R	Page 8
DT615	10-30	7	±100	N	70	1	_	166k	_	1,390k	Υ	Υ	U,R	Page 8
Software & Re										Page 9				
Accessories													Page 10	

∆1 Single channel, reduced accuracy $\Delta 2 U = USB E = Ethernet R = RS232$

Right now dataTaker data loggers are being used in...

Monitoring greenhouse conditions

To maintain optimum greenhouse condtions to maximise crop production and minimise costs.

Stress monitoring in mining equipment

Monitoring of effectiveness of design modifications to a dredging bucket that holds 500kg of coal.

Product development of masonry fasteners

To measure the peak installation load and monitor how the load reduces as the fastener "bed's in".

Remote communications

Manufacturer uses SMS to assist in validation of a new product.

Gas detection at a chemical plant

To monitor and record hydrochloric gas and chlorine levels at different locations within the plant.

Monitor ecological consequences of wastewater outflows

Environmental Agency measures pollutants and temperatures, mapping discharge plumes in a heavily populated bay area fed by multiple waterways.

New passenger vehicle brake test

Monitor brake pad temperature, road speed, average deceleration and braking duration. Critical information used for the estimation of component life and setting of service intervals.

"Hot soak" in the Middle East

New prototype vehicle was placed in a hot dry environment to monitor and measure temperatures of items and surfaces on the inside and outside the vehicle.

Lamb with 12 months un-refrigerated storage life

Monitoring and recording of the food sterilisation process (F0).

Rail infrastructure monitoring: Train third rail height

Measurements on the track condition, rail height and voltage delivered simultaneously.

...and many more applications.



Superior Communications Versatile Measurement Data Management Low Power Data Logger



Take the next step!

Experience the *dataTaker DT80*. A robust, stand alone, low power data logger featuring USB memory stick support, 18 bit resolution, extensive communications capabilities and built-in display.

- USB memory stick for data transfer
- Rugged construction
- ± 30V inputs
- Ethernet / USB / RS232 / RS485 /Modem support
- 5-15 Analog sensor inputs (Isolated)
- 12 Digital channels
- Serial sensor channel
- 5 million data points
- web accessible

Superior Data Storage and Communications

User defined files size and mode for up to 5 million data points in secure, non-volatile internal memory plus a USB Flash drive port. Flexible data storage includes multiple files with overwrite or stop when full modes.

The *DT80* provides RS232, Ethernet, USB and USB memory stick ports together with modem dial-in/out. Web access via TCP/IP or FTP enables global access to data.

Versatile Measurement

Universal analog inputs select measurement range based on the signal level. Isolated and over voltage protected for reliability in noisy environments.

Supports wide range of measurement and sensor types - in engineering units of your choice. Switchable excitation and triggering simplify installation.

Digital channels for input, output and 100kHz counters plus phase encoder inputs. Digital features include triggers for event logging and a latching relay output.

Connect to GPS, PLCs, and other intelligent devices with the serial sensor port offering RS232/422/485 connectivity.





The Channels

Analog Inputs

- 5 to 15 channels (depending on sensor type)
- Protected and isolated
- 18 bit resolution
- ±30mV to ±30V full scale, auto-ranging
- Built-in sensor excitation and conditioning

Digital I/O

- 8 Bi-directional channels for state & count input or state output.
- 1 latching relay output (30vdc, 1A max)

Dedicated Counter Inputs

• 4 high speed counters or 2 phase encoder inputs (100kHz)

Calculated Channels

Log data calcuated from analog, digital and serial sensor measurements using expressions involving variables and functions.

Serial Sensor Channel

- RS232, RS422, RS485 Modes.
- Programmable boad rate, handshaking and data parsing.
- Send and recieve text strings for intelligent devices.

Sensor Support Includes

- Thermocouples
- RTDs
- Thermistors
- 4-20mA Current loops
- Bridges and Strain Gauges
- Inductive pickups
- Phase Encoders

Data Management

- · Raw, Scaled statistical or calculated data.
- Alarm and event logging.
- Flexible file sizes and modes.
- Full or selective download.
- Event driven file archive or copy.
- User friendly setup.

Advanced Communications

USB

• Fast simple connection to local host PC.

USB Master Port

- Compatible with USB Flash drives.
- Transfer data and programs without a computer.

Ethernet

- Local or remote connections LAN or WAN.
- Web and FTP connections.
- Multi user access.

RS232

- Local or remote connections.
- Dial in and dial out modem support.
- Simple modem configuration.

The Logger

Display and keypad

- 2 line by 16 characters, backlit LCD.
- Display channel data, alarms and system status.
- Keypad for scrolling and programable functions.
- LEDs indicate status, sample and disk activity.

Rugged Construction

Powder coated and anodized.

Power and Battery

- External voltage range: 10 to 30Vdc.
- Internal Rechargeable Battery for UPS and stand alone operation.
- Optional high capacity external battery.

Data Storage Internal Store

- Standard 64MB = approx 5,000,000 data points
- Larger memory can be installed.





- 12 42 Sensor Channels, 16 Digital Channels
- Unique Universal Channels
- Over 130,000,000 Data Points
- ATA Flash PC Card for Removable Data Storage
- Easy Configurable Software
- Stand-alone & Real Time Data Acquisition
- Remote Monitoring & Control
- Removable Terminal Base Assembly
- Serial Sensor Channel
- Fatigue Cycle Counting
- Ethernet

The Next Generation

Combining the roles of data acquisition, data logging and controller, the *DT800* is a robust, stand-alone, high speed unit featuring 16 bit resolution, battery backed internal SRAM and ATA Flash memory card support, 12V or internal battery operation, and a powerful operating system and internal file structure.

With all these functions rolled into a single cost effective package, you can be confident the DT800 is your solution for a wide range of tasks.




Status indication at a glance...





Easy-to use cage clamp terminals



Speed

- 100kHz sampling
- Triggered burst mode (similar to digital osciliscopes)
- Pre & post triggering

Sampling Modes

- Burst mode: to 100kHz with 13 bit resolution
- Normal mode: to 200Hz with 16 bit resolution

Easy Programming

- · Graphical (GUI) based
- Text based

Analog Inputs

- 12 to 42 channels (depending on sensor type)
- Protected ±40V solid state multiplexer
- 13 to 16 bit resolution
- ±10mV to ±10V full scale, auto-ranging
- Accuracy: 0.02% at 25°C, 0.1% -20 to +60°C
- · Built-in sensor excitation and conditioning
- Internal house keeping channels

Analog Output

- Single ±10V output
- 12 bit resolution
- ±20mA current

Digital I/O

- 8 bi-directional channels
- · Counters, state, relay drives
- 2 sensitive inputs for inductive pickups
- 8 input only channels

Serial Sensor Channel

- RS-232, RS-485 and SDI-12
- Programmable prompt and data parsing

Rugged Construction

- Fabricated steel
- Powder coated

Sensor Support Includes:

- 11 thermocouple types
- ±0.1°C linearisation conformance to ITS90
- ±0.3°C reference junction accuracy (-20 to +60°C)
- RTDs 10Ω to $10k\Omega$, Pt, Ni and Cu types, $\pm 0.2^{\circ}C$
- Thermistors
- Bridges
- · Inductive pickups
- · Conductivity probes

Alarms

• Up to 500 alarms

PC Card Slot

- ATA FLASH
- · Windows/DOS file formatting

Data Storage

- · Over 130,000 time stamped data points
- Expandable via PC Card to >130,000,000 data points

Ethernet

• 10 BaseT with TCP/IP

RS-232

- 300 to 115k baud
- · Handshake: DCD, DTR, DSR, RTS, CTS, RI, XON/XOFF

Low Power


- 5mW sleeping
- 5W normal operation
- Stand alone operation from internal battery

Power Supply

- 11 to 28Vdc
- Internal 12V 2.2AHr battery
- Ensures data integrity during over voltage and brown out conditions

Environmental Operation

Temperature range -45°C to 70°C





The *DT50* range are general purpose, low cost, data loggers.

Please refer to the table for channel information and sampling

Data can be conveniently and securely stored in battery backed RAM. The *DT50* utilises Removable PC cards to provide storage for up to 1,390,000 data points. The rugged steel construction makes the unit suitable for harsh environments.

speeds. Each model includes three high speed counters.

The *dataTaker DT51* and *DT53* retain core features of the *DT50* providing ecomomical solutions to applications requiring fewer channels. (See Table)

Seneral Purpose Low Cost Low Power Data Logger

- Sensor and Digital Channels See Table
- Unique Universal Channels
- Up to 1,390,000 Data Points
- PC Card for Removable Data Storage
- Easily Configurable Software
- Stand-alone & Real Time Data Acquisition
- Remote Monitoring & Control
- Removable Screw Terminals
- Internal Battery Option
- Display + Keypad Option

Arabos Channels Counter Channels per second A Points

Arabos Channels Counter Channels per second Data Points

10 8 ±2.5 70 1664

DT50	5-10	8	±2.5	70	166k	1,390k
DT51	1-3	7	±2.5	70	166k	_
DT53	0	7	±2.5	100	166k	_

∆1 Single channel, reduced accuracy





General Purpose Low Power Data Loggers



The dataTaker DT500 & DT600 range of general purpose, battery powered data acquisition and data logging systems measure inputs from most sensor types. Data can be conveniently and securely stored in battery backed RAM and removable memory cards.

The range includes models: *DT500*, *DT505*, *DT515*, *DT600*, *DT605*, *DT615*.

The *DT600*, *DT605* and *DT615* have an integral display and keypad that allows users to view channel data, alarm status, and system information including time, battery status and amount of data stored. Programmable function keys allow keypad control over the unit's operation.

- 10-30 Sensor Channels, 7 Digital Channels
- Unique Universal Channels
- Up to 1,390,000 Data Points
- PC Card for Removable Data Storage
- Easily Configurable Software
- Stand-alone and Real Time Data Acquisition
- Remote Monitoring and Control
- Removable Screw Terminals
- Expandable to 90 Channels

Geotechnical Low Power Data Loggers

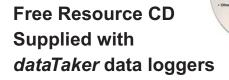


There are two versions of the GeoLogger, the *dataTaker DT515* and *DT615*. Both units retain all the core features of the *DT505* and *DT605* models plus Vibrating Wire Sensor Support with 500Hz to 5kHz frequency range and unique phase lock loop filtering.

Typical Geotechnical Applications

- Pressure in dam walls using vibrating wire stain gauges
- · Land fill stability
- Measuring pore pressure in retaining walls
- Creep monitoring on building foundations
- · Mine wall monitoring
- Cable tension monitoring
- Land slide monitoring and alarm warning
- Tunnel monitoring using extensometers

Software & Resources



Includes

Entry level software and powerful tools to setup and manage your *dataTaker*.

Instruction Manuals

Soft copies of Getting Started and User Manuals to view and search on your PC.

Video Tutorials

Short, practical tutorials covering common sensor interface and setup of your *dataTaker*.

Technical Notes and Application Examples

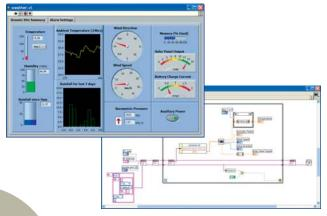
Support documents for *dataTaker* data loggers and typical accessories.

Utilities

Additional software tools for *dataTaker* data loggers and accessories such as modems and memory card readers.

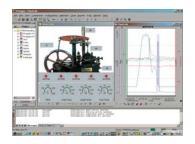
LabVIEW™ Driver

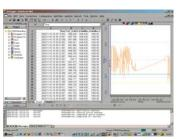
An extensive driver library for developing Datataker applications in the National Instruments LabVIEW environments.



DeLogger™ 4 Pro

DeLogger 4 Pro is Datataker's enhanced level graphical software.





DeLogger 4 Pro has enhanced features and capabilites including:

- PSTN, GSM and Radio modem connection to remote sites
- Automated and Scheduled Management of multiple local or remote dataTaker loggers. Supports multiple simultaneous connections to loggers using RS232, modem or Ethernet.
- Strong reporting capabilities, including web publishing to HTML pages for the main display views. These include Form View, Chart View, Mimic View, Spread View (Chart only) and Analysis View (Chart only)
- Sophisticated database for comprehensive and reliable data management
- Extensive mimic display and visual instrument displays
- DDE and OPC (OLE for Process Control) Server capability
- · Additional charting options via the Analyse Window

DeLogger 4 Pro provides you with powerful and easy-to-use features for small or large systems based around *dataTaker* data loggers.

Typical Applications for DeLogger 4 Pro

- Automated data retrieval from multiple remote dataTakers
- · Email management for notification of alarms
- Report generation for standard tests and production process results
- SCADA interface for dataTaker users





Panel Mount Display (PMD-01)

- Use with DT50, DT500 Range
- Display current data, alarm states
- Programmable keys
- · Factory installed in enclosure if required





Modem Manager (MM-01)

- Use with DT50, DT500 Range
- Robust modem communications
- Enhance Remote site applications
- SMS/pager/host call-out

Channel Expansion Module (CEM-AD)

- DT500 and DT600 Range
- 10 to 30 analog channels (relay multiplexer)
- 20 TTL/CMOS digital inputs
- 5 normally open relay contact outputs, 5 open collector outputs



Ethernet to RS-232

Serial Interface (10BaseTRS232) For DT50, DT500, DT600 Range



USB Memory device

· Capacity approx. 90,000 data points per megabyte



USB To RS232 Adapter (UC232A)

For PCs without a Serial Port



Modems

PSTN, GSM, Radio



PC Cards

- Extra memory or data transport
- 4MB SRAM for 1,390,000 data points
- 1MB SRAM for 340,000 data points
- 64 to 2,000 MB FLASH (*DT800* only)
- Industrial Grade





Industrial Enclosures

• DT50, DT500, DT600 & DT800 Range

Portable Enclosure

• DT50, DT500, DT600 & DT800 Range





PC Card Reader (MCI-04)

- · Fast down loading of data to your PC
- RS-232 Interface
- Use with DT50, DT500, DT600 Range

Training Workshops

Datataker would like to invite you and your colleagues to a Training Workshop. Our Workshop focus on data acquisition and data logging, guidelines for optimising data acquisition systems and demonstrations.

Our training workshops are run by application support staff, who develop working applications for end users.

We have wide experience in all facets of data acquisition, measurement and solutions.

Participants will also have an opportunity to ask questions and take part in practical sessions.

All sessions allow for discussion of user specific application issues.

Why should I attend?

- To understand the fundamentals of data acquisition and data logging
- Optimise your dataTaker data logger application
- Be up to date with dataTaker products
- Share your application stories with other users, learn from the experience of others
- Hands on tutorial with training by experienced dataTaker support staff

Visit our website for all your dataTaker Training needs

dataTaker data loggers in use

Datataker is a leading supplier of data logging and data recording equipment to a broad range of customers throughout industry, public utilities, scientific and educational institutions.

There are three main applications

- Local Online data acquisition and display, control and alarms connected via PC
- Remote Unattended data logging for single and multi-site applications. Reliable data collection using modems connected via telephone, satellite, radio, or internet communications
- Stand-alone Flexible, low-power, battery-operated data loggers with removable data storage

Quality standards and warranty

Our commitment to manufacturing quality is total – as demonstrated by our certification to International quality standards. Environmental and functional testing ensures the highest level of reliability in all of our products. We are confident to back our products with, a 3-year warranty, and service is available from the worldwide distributor network.

Technical support

Relax with the knowledge that technical support is available by telephone, email, fax or website. Contact your local *dataTaker* distributor or support@datataker.com.au

Head Office

Australasia

Datataker Pty Ltd 7 Seismic Court Rowville Melbourne Victoria 3178

Tel: +61 3 9764 8600 Fax: +61 3 9764 8997 Email: sales@datataker.com.au

Europe

Grant Instruments (Cambridge) Ltd Shepreth Cambridgeshire SG8 6GB

Tel: +44 (0) 1763 264780 Fax: +44 (0) 1763 262410 Email: sales@datataker.co.uk



www.datataker.com



Quality Statement: Datataker operates a Quality Management System complying with IS09001:2000. It is Datataker's policy to supply customers with products which are fit for their intended purpose, safe in use, perform reliably to published specification and are backed by a fast and efficient customer support service.

Trademarks: dataTaker is a registered trademark of Datataker Pty Ltd.

Specifications: Datataker Pty Ltd reserves the right to change product specifications at any time without notice Manufactured and designed in Australia.

Your local distributor